

## OCEAN PATTERNS

Place the picture that finishes the pattern below.















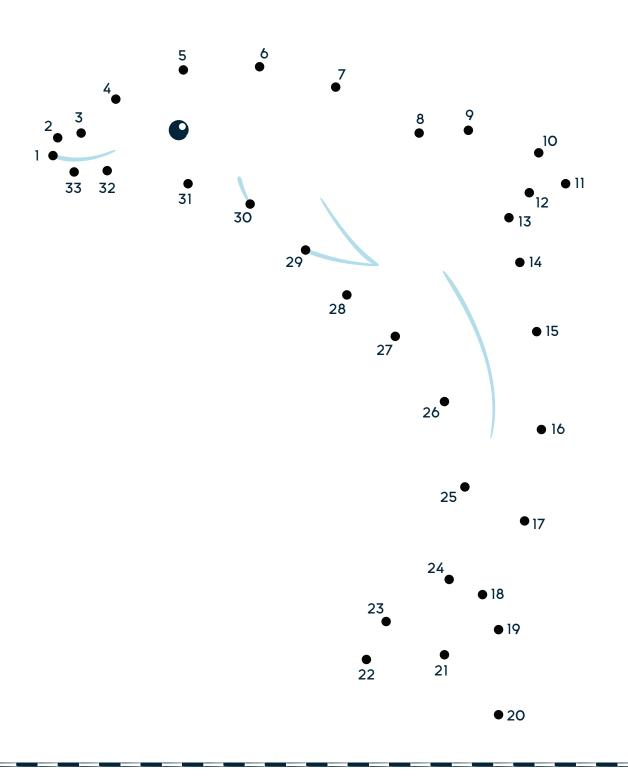






## CONNECT THE DOTS

Connect the dots to reveal our mystery sea friend!





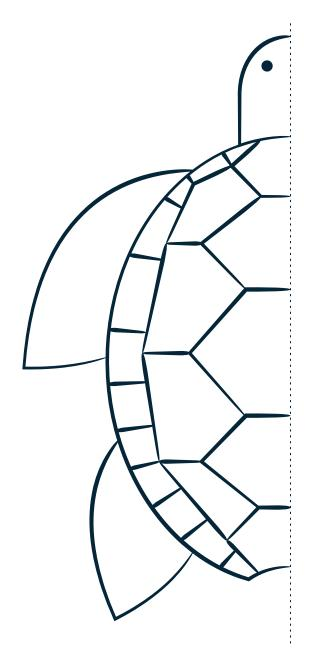
# SEASHELL COLLECTION SEQUENCING

Write down all of the steps a person would need to take to collect seashells.



# OCEAN CREATURE SYMMETRY

Draw a mirror picture of the turtle on the blank side of the paper.





## ONE WACKY DAY AT SEA

Have a friend give you the parts of speech fo the missing words.

They'll fill them in and you'll read your hilarious together!

It was a day and a sailor was watching the sea from his
boat, much like any other day. However, today wasn't an ordinary day.
It all started when the sun hid in the clouds. The day
suddenly turned and the sailor started to look around. The
started to swim towards the boat.
Not knowing what to do, the sailor started to sail the boat
in the same direction as the other sea animals. The sailor looked up and
was surprised to see falling from the sky! The sailor
needed to sail the boat to avoid getting hit.
The sailor sailed until the sun started to peak out of the clouds again.
They said when they saw the sun. The sailor's sea friends
also returned and the sailor felt to see them again.
Sailor waved goodbye and sailed home.



## OCEAN OBSERVATIONS

Observe and write down your observations, questions, predictions, and answers below.

#### **OBSERVATIONS**

Draw or write what you see.



#### **QUESTIONS**

Now that you've observed, what do you want to know?

#### **PREDICTIONS**

What do you think are the answers to your questions?

#### **ANSWERS**

How could you find these answers?





### MY TREASURE MAP

Fill out the map with landmarks and other symbols to help your fellow pirates find your treasure.





### MY TREASURE MAP

Fill out the map with landmarks and other symbols to help your fellow pirates find your treasure.



